

The ROYAL Suite

The Lanesborough Hotel's seven-bedroom Royal Suite is a residence fit for a king, queen or head of state. Extending across 450 sq m/ 4,845 sq ft, offering stately views of Buckingham Palace Gardens, its seven bedrooms and bathrooms, two living rooms and large dining room (with space to entertain up to 12 guests) exude exquisite taste, fine British craftsmanship and exacting attention to period detail. Impeccable service is provided by dedicated butler, who is at guests' disposal around the clock. The Royal Suite can be booked in part or in its entirety. For guests booking all seven bedrooms, the hotel's chauffeur-driven Rolls-Royce Phantom is available as a complimentary service.














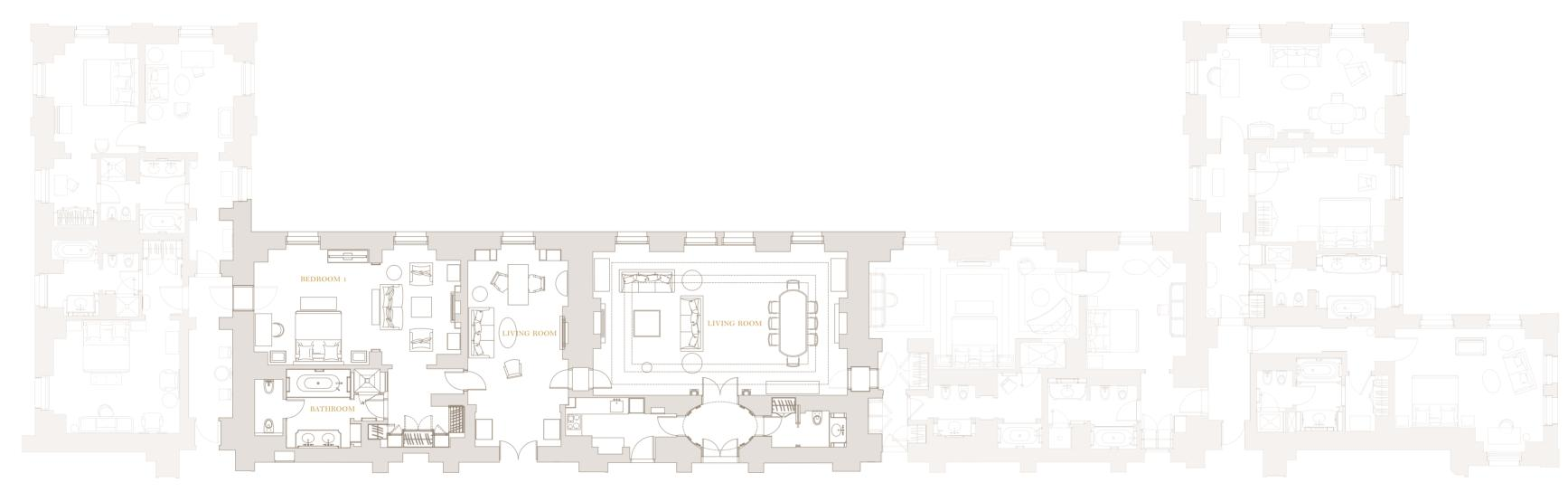






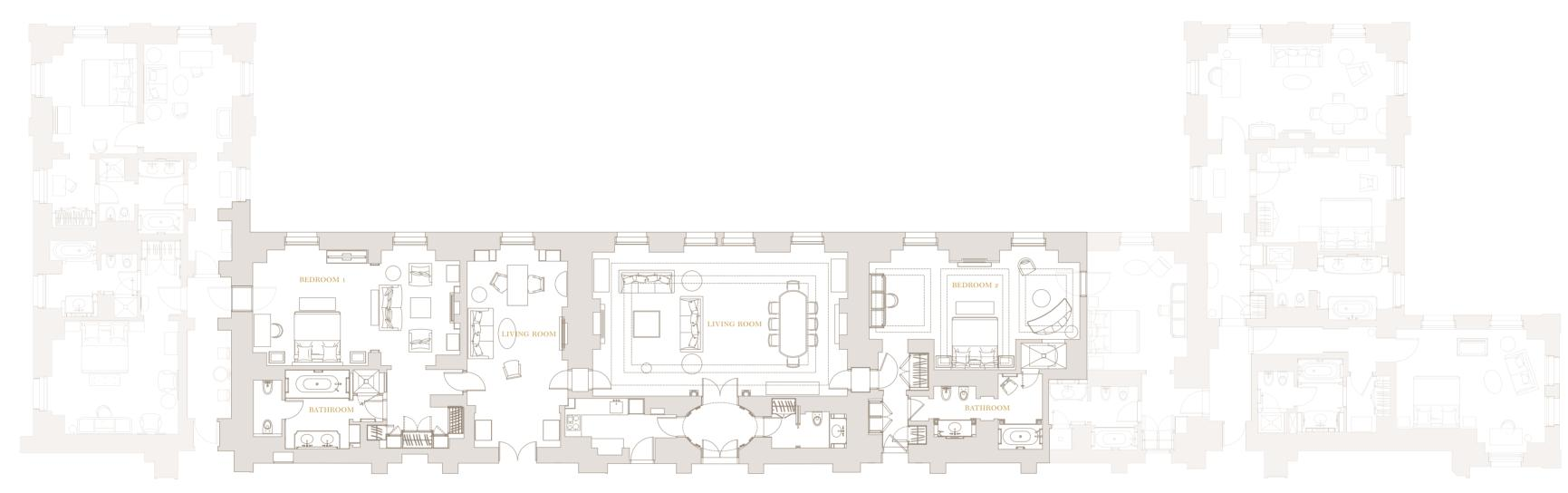






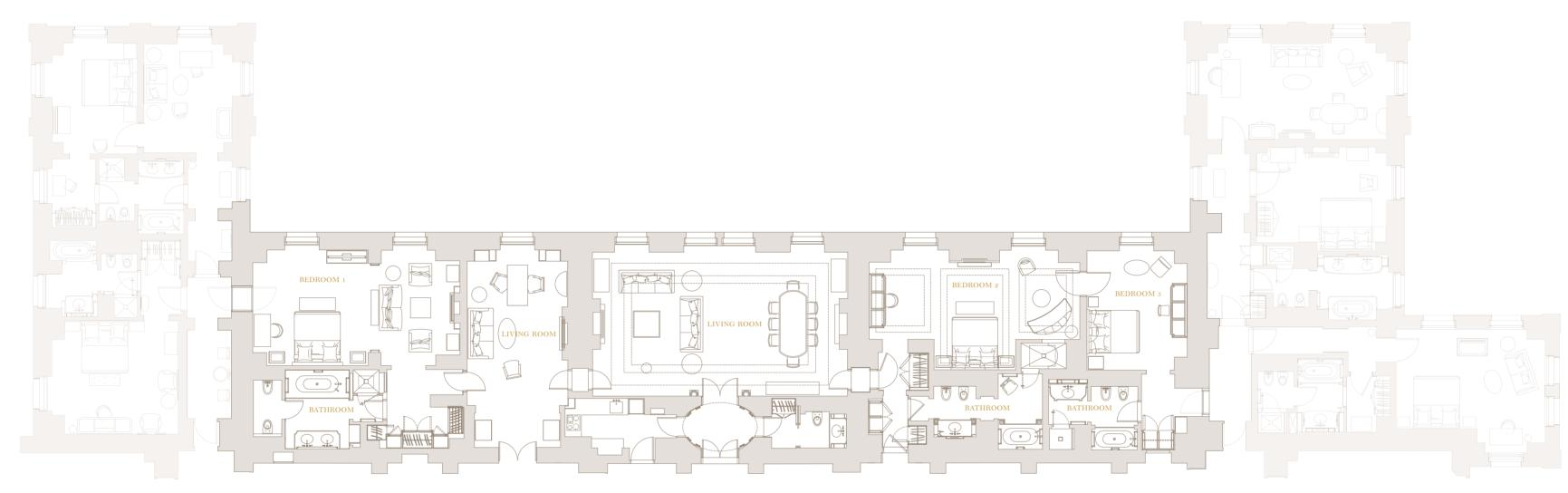
The ROYAL Suite

FEATURES		
Size	Up to 165 sq m (1,776 sq ft)	
Оссирансу	Up to 2 adults and 1 child, or 3 adults	
Bed	Super King sized bed available	
Bathroom	Walk-in shower and bathtub, steam shower	
Connecting Room	Can be booked as a one, two, three, or five bedroom suite	
Views	Wellington Arch	



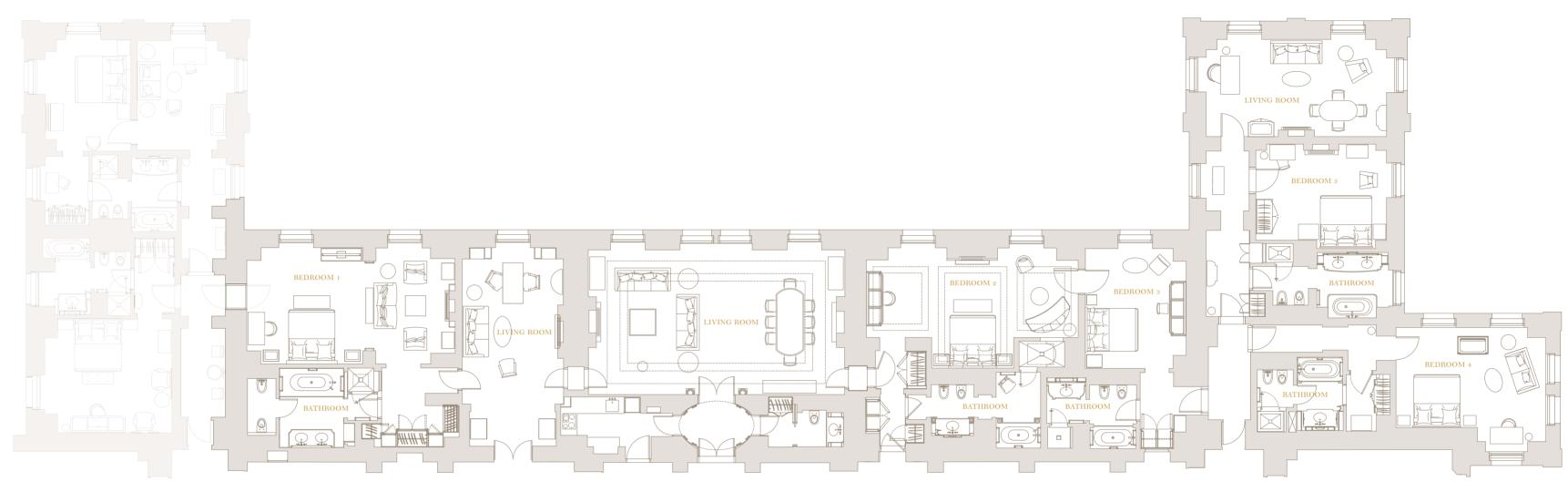
The ROYAL Suite

FEATURES		
Size	Up to 217 sq m (2,336 sq ft)	
Оссирансу	Up to 6 guests	
Bed	Super King in 1st bedroom, King / Twin in 2nd bedroom	
Bathroom	Walk-in shower and bathtub, steam shower	
Connecting Room	Can be booked as a one, two, three, five or seven bedroom suite	
Views	Wellington Arch	



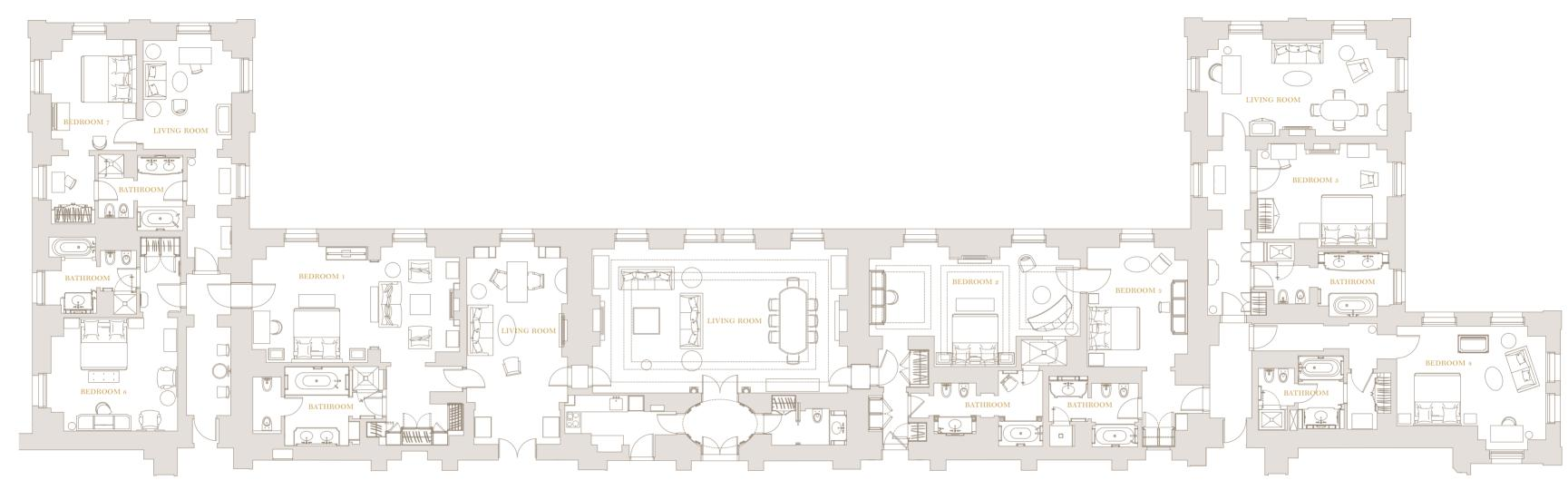
The ROYAL Suite

FEATURES		
Size	Up to 248 sq m (2,670 sq ft)	
Оссирапсу	Up to 8 guests	
Bed	Super King in 1st bedroom, King / Twin in 2nd bedroom, Queen in 3rd bedroom	
Bathroom	Walk-in shower and bathtub, steam shower	
Connecting Room	Can be booked as a one, two, three, five or seven bedroom suite	
Views	Wellington Arch	



The ROYAL Suite

	FEATURES
Size	Up to 363 sq m (3,908 sq ft)
Оссирапсу	Up to 14 guests
Bed	Super King in 1st bedroom, King / Twin in 2nd bedroom, Queen in 3rd bedroom, Super King in 4th bedroom, King / Twin in 5th bedroom
Bathroom	Walk-in shower and bathtub, steam shower
Connecting Room	Can be booked as a one, two, three, five or seven bedroom suite
Views	Wellington Arch



The ROYAL Suite

	FEATURES
Size	Up to 450 sq m (4,845 sq ft)
Оссирапсу	Up to 19 guests
Bed	Super King in 1st bedroom, King / Twin in 2nd bedroom, Queen in 3rd bedroom, Super King in 4th bedroom, King / Twin in 5th bedroom, King / Twin in 6th bedroom, King in 7th bedroom
Bathroom	Walk-in shower and bathtub, steam shower
Connecting Room	Can be booked as a one, two, three, five or seven bedroom suite
Views	Wellington Arch